FOURTH EDITION

CORPORATE FINANCE



Berk/DeMarzo

CORPORATE FINANCE

FOURTH EDITION

JONATHAN BERK

STANFORD UNIVERSITY

PETER DEMARZO

STANFORD UNIVERSITY





To Rebecca, Natasha, and Hannah, for the love and for being there —J. B. To Kaui, Pono, Koa, and Kai, for all the love and laughter —P. D.

Vice President, Business Publishing: Donna Battista Editor-in-Chief: Adrienne D'Ambrosio Acquisitions Editor: Kate Fernandes Editorial Assistant: Kathryn Brightney Vice President, Product Marketing: Roxanne McCarley Product Marketing Manager: Katie Rowland Field Marketing Manager: Ramona Elmer Product Marketing Assistant: Jessica Quazza Team Lead, Program Management: Ashley Santora Program Manager: Nancy Freihofer Team Lead, Project Management: Jeff Holcomb Project Manager: Meredith Gertz Operations Specialist: Carol Melville Creative Director: Blair Brown Art Director: Jonathan Boylan

Vice President, Director of Digital Strategy and Assessment: Paul Gentile

Manager of Learning Applications: Paul DeLuca

Digital Editor: Brian Hyland

Director, Digital Studio: Sacha Laustsen Digital Studio Manager: Diane Lombardo

Digital Studio Project Managers: Melissa Honig, Alana Coles,

Robin Lazrus

Digital Content Team Lead: Noel Lotz Digital Content Project Lead: Miguel Leonarte

Full-Service Project Management and Composition: SPi Global

Cover Designer: Jonathan Boylan

Cover Image: Chris Rayner Photos, Getty Images

Printer/Binder: RR Donnelley/Willard Cover Printer: Phoenix Color/Hagerstown

Microsoft and/or its respective suppliers make no representations about the suitability of the information contained in the documents and related graphics published as part of the services for any purpose. All such documents and related graphics are provided "as is" without warranty of any kind. Microsoft and/or its respective suppliers hereby disclaim all warranties and conditions with regard to this information, including all warranties and conditions of merchantability, whether express, implied or statutory, fitness for a particular purpose, title and non-infringement. In no event shall Microsoft and/or its respective suppliers be liable for any special, indirect or consequential damages or any damages whatsoever resulting from loss of use, data or profits, whether in an action of contract, negligence or other tortious action, arising out of or in connection with the use or performance of information available from the services.

The documents and related graphics contained herein could include technical inaccuracies or typographical errors. Changes are periodically added to the information herein. Microsoft and/or its respective suppliers may make improvements and/or changes in the product(s) and/or the program(s) described herein at any time. Partial screen shots may be viewed in full within the software version specified.

Microsoft® and Windows® are registered trademarks of the Microsoft Corporation in the U.S.A. and other countries. This book is not sponsored or endorsed by or affiliated with the Microsoft Corporation.

Copyright © 2017, 2014, 2011, 2007 by Jonathan Berk and Peter DeMarzo. All Rights Reserved. Manufactured in the United States of America. This publication is protected by copyright, and permission should be obtained from the publisher prior to any prohibited reproduction, storage in a retrieval system, or transmission in any form or by any means, electronic, mechanical, photocopying, recording, or otherwise. For information regarding permissions, request forms, and the appropriate contacts within the Pearson Education Global Rights and Permissions department, please visit www.pearsoned.com/permissions/.

Acknowledgments of third-party content appear on the appropriate page within the text and on this copyright page.

Credits: p. xxiii: Author photo: Nancy Warner.

PEARSON, ALWAYS LEARNING, and MYFINANCELABTM are exclusive trademarks owned by Pearson Education, Inc. or its affiliates in the U.S. and/or other countries.

Unless otherwise indicated herein, any third-party trademarks, logos, or icons that may appear in this work are the property of their respective owners, and any references to third-party trademarks, logos, icons, or other trade dress are for demonstrative or descriptive purposes only. Such references are not intended to imply any sponsorship, endorsement, authorization, or promotion of Pearson's products by the owners of such marks, or any relationship between the owner and Pearson Education, Inc., or its affiliates, authors, licensees, or distributors.

Library of Congress Cataloging-in-Publication Data

Names: Berk, Jonathan B., author. | DeMarzo, Peter M., author. Title: Corporate finance / Jonathan Berk, Peter DeMarzo. Description: 4th edition. | Boston: Pearson, 2017. | Includes bibliographical references and index. Identifiers: LCCN 2016025490 | ISBN 9780134083278 Subjects: LCSH: Corporations—Finance. Classification: LCC HG4026.B46 2017 | DDC 658.15—dc23 LC record available at https://lccn.loc.gov/2016025490

10 9 8 7 6 5 4 3 2 1



The Pearson Series in Finance

Berk/DeMarzo

Corporate Finance*
Corporate Finance: The Core*

Berk/DeMarzo/Harford

Fundamentals of Corporate Finance*

Brooks

Financial Management: Core Concepts*

Copeland/Weston/Shastri

Financial Theory and Corporate Policy

Dorfman/Cather

Introduction to Risk Management and Insurance

Eakins/McNally

Corporate Finance Online*

Eiteman/Stonehill/Moffett

Multinational Business Finance*

Fabozzi

Bond Markets: Analysis and Strategies

Foerster

Financial Management: Concepts and Applications*

Frasca

Personal Finance

Gitman/Zutter

Principles of Managerial Finance* Principles of Managerial Finance—Brief Edition*

Haugen

The Inefficient Stock Market: What Pays Off and Why Modern Investment Theory

Holden

Excel Modeling in Corporate Finance Excel Modeling in Investments

Hughes/MacDonald

International Banking: Text and Cases

Hull

Fundamentals of Futures and Options Markets Options, Futures, and Other Derivatives

Keown

Personal Finance: Turning Money into Wealth*

Keown/Martin/Petty

Foundations of Finance: The Logic and Practice of Financial Management*

Madura

Personal Finance*

Marthinsen

Risk Takers: Uses and Abuses of Financial Derivatives McDonald

Derivatives Markets Fundamentals of Derivatives Markets

Mishkin/Eakins

Financial Markets and Institutions

Moffett/Stonehill/Eiteman

Fundamentals of Multinational Finance

Pennacchi

Theory of Asset Pricing

Rejda/McNamara

Principles of Risk Management and Insurance

Smart/Gitman/Joehnk

Fundamentals of Investing*

Solnik/McLeavey

Global Investments

Titman/Keown/Martin
Financial Management: Principles

and Applications*

Titman/Martin

Valuation: The Art and Science of Corporate Investment Decisions

Weston/Mitchel/Mulherin

Takeovers, Restructuring, and Corporate Governance

Brief Contents

PART 1 INTRODUCTION	Chapter 1 Chapter 2 Chapter 3	The Corporation 2 Introduction to Financial Statement Analysis 23 Financial Decision Making and the Law of One Price 61
PART 2 TIME, MONEY, AND INTEREST RATES	Chapter 4 Chapter 5 Chapter 6	The Time Value of Money 98 Interest Rates 143 Valuing Bonds 173
PART 3 VALUING PROJECTS AND FIRMS	Chapter 7 Chapter 8 Chapter 9	Investment Decision Rules 212 Fundamentals of Capital Budgeting 239 Valuing Stocks 277
PART 4 RISK AND RETURN	Chapter 11 Chapter 12	Capital Markets and the Pricing of Risk 318 Optimal Portfolio Choice and the Capital Asset Pricing Model 357 Estimating the Cost of Capital 407 Investor Behavior and Capital Market Efficiency 445
PART 5 CAPITAL STRUCTURE	Chapter 16	Capital Structure in a Perfect Market 488 Debt and Taxes 519 Financial Distress, Managerial Incentives, and Information 551 Payout Policy 597
PART 6 ADVANCED VALUATION		Capital Budgeting and Valuation with Leverage 640 Valuation and Financial Modeling: A Case Study 691
PART 7 OPTIONS	Chapter 20 Chapter 21 Chapter 22	Financial Options 724 Option Valuation 757 Real Options 793
PART 8 LONG-TERM FINANCING		Raising Equity Capital 828 Debt Financing 865 Leasing 889
PART 9 SHORT-TERM FINANCING	Chapter 26 Chapter 27	
PART 10 SPECIAL TOPICS	Chapter 28 Chapter 29 Chapter 30 Chapter 31	Corporate Governance 993 Risk Management 1017

Detailed Contents

PART 1	INTRODUCTION
Chapter 1	The Corporation 2
1.1	The Four Types of Firms 3 Sole Proprietorships 3 Partnerships 4 Limited Liability Companies 5 Corporations 5 Tax Implications for Corporate Entities 6 ■ Corporate Taxation Around the World 7
1.2	Ownership Versus Control of Corporations 7 The Corporate Management Team 7 INTERVIEW with David Viniar 8 The Financial Manager 9 GLOBAL FINANCIAL CRISIS The Dodd-Frank Act 10 The Goal of the Firm 10

- GLOBAL FINANCIAL CRISIS
 The Dodd-Frank Act on Corporate
 Compensation and Governance 12
- Citizens United v. Federal Election Commission 12
- Airlines in Bankruptcy 14

The Firm and Society 11

Ethics and Incentives within

1.3 The Stock Market 14

Corporations 11

Primary and Secondary Stock Markets 15
Traditional Trading Venues 15

■ INTERVIEW with Frank Hatheway 16

New Competition and Market

Changes 17
Dark Pools 18

MyFinanceLab 19 ■ KeyTerms 19 ■ Further Reading 20 ■ Problems 20

Chapter 2 Introduction to Financial Statement Analysis 23

2.1 Firms' Disclosure of Financial Information 24

Preparation of Financial Statements 24

- International Financial Reporting Standards 24
- INTERVIEW with Ruth Porat 25 Types of Financial Statements 26

2.2 The Balance Sheet 26

Assets 27 Liabilities 28 Stockholders' Equity 29 Market Value Versus Book Value 29 Enterprise Value 30

2.3 The Income Statement 30

Earnings Calculations 31

2.4 The Statement of Cash Flows 32

Operating Activity 33 Investment Activity 34 Financing Activity 34

2.5 Other Financial Statement Information 35

Statement of Stockholders' Equity 35
Management Discussion and
Analysis 36
Notes to the Financial
Statements 36

2.6 Financial Statement Analysis 37

Profitability Ratios 37

Liquidity Ratios 38
Working Capital Ratios 39
Interest Coverage Ratios 40
Leverage Ratios 41
Valuation Ratios 43

COMMON MISTAKE
Mismatched Ratios 43
Operating Returns 44
The DuPont Identity 46

2.7 Financial Reporting in Practice 48

Enron 48
WorldCom 48
Sarbanes-Oxley Act 49

GLOBAL FINANCIAL CRISIS
Bernard Madoff's Ponzi Scheme 50
Dodd-Frank Act 50

MyFinanceLab 51 ■ KeyTerms 52 ■ Further Reading 53 ■ Problems 53 ■ Data Case 60

Chapter 3	Financial Decision Making and the Law of One Price 61		Rule 2: Moving Cash Flows Forward in Time 101 Rule 3: Moving Cash Flows Back
3.1	Valuing Decisions 62 Analyzing Costs and Benefits 62		in Time 102 ■ Rule of 72 103
	Using Market Prices to Determine Cash	4.3	Applying the Rules of Time Travel 104 Valuing a Stream of Cash Flows 106
	Values 63 ■ When Competitive Market Prices	4.4	
2.2	Are Not Available 65		■ USING EXCEL Calculating Present Values in Excel 110
3.2	Interest Rates and the Time Value of Money 65	4.5	Perpetuities and Annuities 111
	The Time Value of Money 65		Perpetuities 111
	The Interest Rate: An Exchange Rate Across Time 65		■ Historical Examples of Perpetuities 112 ■ COMMON MISTAKE Discounting One
3.3	Present Value and the NPV Decision Rule 68		Too Many Times 114 Annuities 114
	Net Present Value 68		Formula for an Annuity Due 117
	The NPV Decision Rule 69	4.0	Growing Cash Flows 117
2.4	NPV and Cash Needs 71 Arbitrage and the Law of One Price 72	4.6	Using an Annuity Spreadsheet or Calculator 122
3.4	Arbitrage 72	4.7	Non-Annual Cash Flows 124
	Law of One Price 73	4.8	3
3.5	No-Arbitrage and Security Prices 73 Valuing a Security with the Law of One Price 73	4.9	The Internal Rate of Return 128 ■ USING EXCEL Excel's IRR Function 131
	■ An Old Joke 77 The NPV of Trading Securities and Firm Decision Making 77		MyFinanceLab 132 ■ KeyTerms 133 ■ Further Reading 134 ■ Problems 134 ■ Data Case 140
	Valuing a Portfolio 78 ■ GLOBAL FINANCIAL CRISIS Liquidity and the Informational	Appendix	Solving for the Number of Periods 141
	Role of Prices 79	Chanter 5	Interest Rates 143
	Arbitrage in Markets 80 Where Do We Go from Here? 81		
	MyFinanceLab 82 ■ Key Terms 83 ■	5.1	Interest Rate Quotes and Adjustments 144
	Further Reading 83 ■ Problems 83		The Effective Annual Rate 144
Appendix	The Price of Risk 87 Risky Versus Risk-Free Cash Flows 87		COMMON MISTAKE Using the Wrong Discount Rate in the Annuity Formula 145
	Arbitrage with Transactions Costs 92		Annual Percentage Rates 146
		5.2	Application: Discount Rates and Loans 148
PART 2	TIME, MONEY, AND INTEREST RATES	5.3	The Determinants of Interest Rates 149
			■ GLOBAL FINANCIAL CRISIS Teaser
Chapter 4	The Time Value of Money 98		Rates and Subprime Loans 150 Inflation and Real Versus Nominal
4.1	The Timeline 99		Rates 150
4.2	The Three Rules of Time Travel Rule 1: Comparing and Combining		Investment and Interest Rate Policy 151

The Yield Curve and Discount Rates 152

Rule 1: Comparing and Combining Values 100

vii

IRR and Project Financing 227

The Yield Curve and the Economy 154 COMMON MISTAKE Using the Annuity Formula When Discount Rates Vary by Maturity 154 INTERVIEW with Kevin M. Warsh 156 Risk and Taxes 157 Risk and Interest Rates 158 After-Tax Interest Rates 159 The Opportunity Cost of Capital 160 COMMON MISTAKE States Dig a \$3 Trillion Hole by Discounting at the Wrong Rate 161 MyFinanceLab 162 Key Terms 163 Appendix Rates 206 Continuous Rates and Cash Flows 170 Continuously Arriving Cash Flows 170 Valuing Bonds 173 GLOBAL FINANCIAL CRISIS European Sovereign Debt Yields: A Puzzle 195 INTERVIEW with Carmen M. Reinhart 196 MyFinanceLab 197 Key Terms 19 Further Reading 199 Problems 19 Data Case 203 Case Study 204 Appendix Forward Interest Rates 206 Computing Bond Yields from Forward Rates 207 PART 3 VALUING PROJECTS AND FIRMS Chapter 7 Investment Decision Rules 2	 COMMON MISTAKE Using the Annuity Formula When Discount Rates Vary by Maturity 154 INTERVIEW with Kevin M. Warsh 156 	6.5	_
Kevin M. Warsh 156 Risk and Taxes 157 Risk and Interest Rates 158 After-Tax Interest Rates 159 The Opportunity Cost of Capital 160 ■ COMMON MISTAKE States Dig a \$3 Trillion Hole by Discounting at the Wrong Rate 161 MyFinanceLab 162 ■ Key Terms 163 ■ Further Reading 163 ■ Problems 163 ■ Data Case 168 Continuous Rates and Cash Flows 170 Discount Rates for a Continuously Compounded APR 170 Continuously Arriving Cash Flows 170 Valuing Bonds 173 ■ INTERVIEW with Carmen M. Reinhart 196 MyFinanceLab 197 ■ Key Terms 19 Further Reading 199 ■ Problems 19 Data Case 203 ■ Case Study 204 Appendix Forward Interest Rates 206 Computing Forward Rates 206 Computing Bond Yields from Forward Rates 207 PART 3 VALUING PROJECTS AND FIRMS Chapter 7 Investment Decision Rules 207	Kevin M. Warsh 156		■ GLOBAL FINANCIAL CRISIS
Risk and Interest Rates 158 After-Tax Interest Rates 159 The Opportunity Cost of Capital 160 COMMON MISTAKE States Dig a \$3 Trillion Hole by Discounting at the Wrong Rate 161 MyFinanceLab 162 Key Terms 163 Further Reading 163 Problems 163 Computing Bond Yields from Forward Rates 207 Appendix Forward Interest Rates 206 Computing Forward Rates 206 Computing Bond Yields from Forward Rates 207 PART 3 VALUING PROJECTS AND FIRMS Chapter 7 Investment Decision Rules 2 Valuing Bonds 173	Risk and Taxes 157		
After-Tax Interest Rates 159 The Opportunity Cost of Capital 160 COMMON MISTAKE States Dig a \$3 Trillion Hole by Discounting at the Wrong Rate 161 MyFinanceLab 162 Key Terms 163 Further Reading 163 Problems 163 Turther Reading 169 Problems 19 Data Case 203 Case Study 204 Appendix Forward Interest Rates 206 Computing Forward Rates 206 Computing Bond Yields from Forward Rates 207 PART 3 VALUING PROJECTS AND FIRMS Chapter 7 Investment Decision Rules 200 7.1 NPV and Stand-Alone	10/10/		—
The Opportunity Cost of Capital 160 ■ COMMON MISTAKE States Dig a \$3 Trillion Hole by Discounting at the Wrong Rate 161 MyFinanceLab 162 ■ KeyTerms 163 ■ Further Reading 163 ■ Problems 163 ■ Problems 163 ■ Data Case 168 Continuous Rates and Cash Flows 170 Discount Rates for a Continuously Compounded APR 170 Continuously Arriving Cash Flows 170 Valuing Bonds 173 Further Reading 199 ■ Problems 19 Data Case 203 ■ Case Study 204 Appendix Forward Interest Rates 206 Computing Forward Rates 206 Computing Bond Yields from Forward Rates 207 PART 3 VALUING PROJECTS AND FIRMS Chapter 7 Investment Decision Rules 2			
■ COMMON MISTAKE States Dig a \$3 Trillion Hole by Discounting at the Wrong Rate 161 MyFinanceLab 162 ■ Key Terms 163 ■ Further Reading 163 ■ Problems 163 ■ Data Case 168 Continuous Rates and Cash Flows 170 Discount Rates for a Continuously Compounded APR 170 Continuously Arriving Cash Flows 170 Valuing Bonds 173 Data Case 203 ■ Case Study 204 Forward Interest Rates 206 Computing Forward Rates 206 Computing Bond Yields from Forward Rates 207 PART 3 VALUING PROJECTS AND FIRMS Chapter 7 Investment Decision Rules 2 7.1 NPV and Stand-Alone			
a \$3 Trillion Hole by Discounting at the Wrong Rate 161 MyFinanceLab 162 Key Terms 163 Computing Bond Yields from Forward Rates 206 Further Reading 163 Problems 163 Rates 207 Data Case 168 Continuous Rates and Cash Flows 170 Discount Rates for a Continuously Compounded APR 170 Continuously Arriving Cash Flows 170 Chapter 7 Investment Decision Rules Valuing Bonds 173 NPV and Stand-Alone			_
at the Wrong Rate 161 MyFinanceLab 162 Key Terms 163 Computing Forward Rates 206 Computing Bond Yields from Forward Rates 207 Computing Bond Yields from Forward Rates 207 Part Case 168 Continuous Rates and Cash Flows 170 Discount Rates for a Continuously Compounded APR 170 Continuously Arriving Cash Flows 170 Chapter 7 Investment Decision Rules 2 7.1 NPV and Stand-Alone	9	Appendix	
Further Reading 163 Problems 163 Data Case 168 Continuous Rates and Cash Flows 170 Discount Rates for a Continuously Compounded APR 170 Continuously Arriving Cash Flows 170 Chapter 7 Investment Decision Rules 2 7.1 NPV and Stand-Alone	at the Wrong Rate 161		
Continuous Rates and Cash Flows 170 Discount Rates for a Continuously Compounded APR 170 Continuously Arriving Cash Flows 170 Chapter 7 Investment Decision Rules 2 Valuing Bonds 173 VALUING PROJECTS AND FIRMS Chapter 7 Investment Decision Rules 2	Further Reading 163 ■ Problems 163 ■		
Discount Rates for a Continuously Compounded APR 170 Continuously Arriving Cash Flows 170 Chapter 7 Investment Decision Rules 2 Valuing Bonds 173 7.1 NPV and Stand-Alone			
Compounded APR 170 Continuously Arriving Cash Flows 170 Chapter 7 Investment Decision Rules 2 Valuing Bonds 173 7.1 NPV and Stand-Alone		PART 3	
Continuously Arriving Cash Flows 170 Chapter 7 Investment Decision Rules 2 Valuing Bonds 173 7.1 NPV and Stand-Alone			AND FIRMS
Valuing Bonds 173 7.1 NPV and Stand-Alone	•		
Valiling Bongs 1/3		Chapter 7	Investment Decision Rules 2
	Valuing Bonds 173	7.1	
Bond Cash Flows, Prices, Applying the NPV Rule 213			
and Yields 174 The NPV Profile and IRR 213 Bond Terminology 174 Alternative Rules Versus the NPV			
Zero-Coupon Bonds 174 Rule 214	-		
•	·		■ INTERVIEW with Dick Grannis 215
	-	7.2	The Internal Rate of Return Rule 216
Coupon Bonds 177 Applying the IRR Rule 216	· ·		
Dynamic Behavior of Bond Prices 179 Pitfall #1: Delayed Investments 216 Discounts and Premiums 179 Pitfall #2: Multiple IRRs 217	•		
Discounts and Premiums 1/9 Pitfall #2: Multiple IRRs 217 Time and Bond Prices 180 ■ COMMON MISTAKE			
Interest Rate Changes and Bond IRR Versus the IRR Rule 219			
Prices 182 Pitfall #3: Nonexistent IRR 219			Pitfall #3: Nonexistent IRR 219
Clean and Dirty Prices for CouponBonds 1837.3 The Payback Rule 220	•	7.3	The Payback Rule 220
The Vield Curve and Bond Applying the Payback Rule 220			
Arbitrage 185 Payback Rule Pitfalls in Practice 221			
Replicating a Coupon Bond 185 Why Do Rules Other Than the NPV Rule Persist? 222	Albitiage 100		•
Valuing a Coupon Bond Using Zero-Coupon	Replicating a Coupon Bond 185		
NDVD I AND I BELLEY	Replicating a Coupon Bond 185 Valuing a Coupon Bond Using Zero-Coupon	7.4	Choosing Between Projects 222
Treasury Yield Curves 188 Investments 222	Replicating a Coupon Bond 185 Valuing a Coupon Bond Using Zero-Coupon Yields 186	7.4	3
0	Replicating a Coupon Bond 185 Valuing a Coupon Bond Using Zero-Coupon Yields 186 Coupon Bond Yields 187	7.4	NPV Rule and Mutually Exclusive Investments 222
Corporate Bond Yields 189 The Incremental IRR 224	Replicating a Coupon Bond 185 Valuing a Coupon Bond Using Zero-Coupon Yields 186 Coupon Bond Yields 187 Treasury Yield Curves 188	7.4	NPV Rule and Mutually Exclusive
■ Are Treasuries Really Default-Free ■ When Can Returns Be	Replicating a Coupon Bond 185 Valuing a Coupon Bond Using Zero-Coupon Yields 186 Coupon Bond Yields 187 Treasury Yield Curves 188 Corporate Bonds 188	7.4	NPV Rule and Mutually Exclusive Investments 222 IRR Rule and Mutually Exclusive Investments 223
Securities? 189 Compared? 225 Bond Ratings 191 ■ COMMON MISTAKE	Replicating a Coupon Bond 185 Valuing a Coupon Bond Using Zero-Coupon Yields 186 Coupon Bond Yields 187 Treasury Yield Curves 188 Corporate Bonds 188 Corporate Bond Yields 189	7.4	NPV Rule and Mutually Exclusive Investments 222 IRR Rule and Mutually Exclusive Investments 223 The Incremental IRR 224 When Can Returns Be

5.4

5.5

Appendix

Chapter 6

6.1

6.2

6.3

6.4

Corporate Yield Curves 192

Contents

Project Selection with Resource Constraints 227

Evaluating Projects with Different Resource Requirements 227 Profitability Index 228 Shortcomings of the Profitability Index 230

MyFinanceLab 230 ■ KeyTerms 231 ■ Further Reading 231 ■ Problems 231 ■ Data Case 237

Appendix **Computing the NPV Profile Using** Excel's Data Table Function 238

Chapter 8 Fundamentals of Capital Budgeting 239

8.1 Forecasting Earnings 240

Revenue and Cost Estimates 240 Incremental Earnings Forecast 241 Indirect Effects on Incremental Earnings 243

■ COMMON MISTAKE The Opportunity Cost of an Idle Asset 244

Sunk Costs and Incremental Earnings 245

■ COMMON MISTAKE The Sunk Cost Fallacy 245 Real-World Complexities 246

8.2 Determining Free Cash Flow and NPV 247

Calculating Free Cash Flow from Earnings 247 Calculating Free Cash Flow Directly 249 Calculating the NPV 250

■ USING EXCEL Capital Budgeting Using a Spreadsheet Program 251

8.3 Choosing Among Alternatives 252

Evaluating Manufacturing Alternatives 252 Comparing Free Cash Flows for Cisco's Alternatives 253

8.4 Further Adjustments to Free Cash Flow 254

■ GLOBAL FINANCIAL CRISIS The American Recovery and Reinvestment Act of 2009 258

8.5 Analyzing the Project 258

Break-Even Analysis 258 Sensitivity Analysis 259

■ INTERVIEW with David Holland 261 Scenario Analysis 262

■ USING EXCEL Project Analysis Using Excel 263

MyFinanceLab 264 ■ KeyTerms 266 ■ Further Reading 266 ■ Problems 266 ■ Data Case 273

Appendix MACRS Depreciation 275

Chapter 9 Valuing Stocks 277

9.1 The Dividend-Discount Model 278

A One-Year Investor 278 Dividend Yields, Capital Gains, and Total Returns 279

■ The Mechanics of a Short Sale 280 A Multiyear Investor 281 The Dividend-Discount Model Equation 282

9.2 **Applying the Dividend-Discount** Model 282

Constant Dividend Growth 282 Dividends Versus Investment and Growth 283

John Burr Williams' Theory of Investment Value 284 Changing Growth Rates 286 Limitations of the Dividend-Discount Model 288

Total Payout and Free Cash Flow Valuation Models 288

Share Repurchases and the Total Payout Model 288 The Discounted Free Cash Flow Model 290

Valuation Based on Comparable Firms 294

Valuation Multiples 294 Limitations of Multiples 296 Comparison with Discounted Cash Flow Methods 297 Stock Valuation Techniques: The Final Word 298

■ INTERVIEW with Douglas Kehring 299

9.5 Information, Competition, and Stock Prices 300

Information in Stock Prices 300 Competition and Efficient Markets 301 Lessons for Investors and Corporate Managers 303

■ Kenneth Cole Productions—What Happened? 305

The Efficient Markets Hypothesis Versus No Arbitrage 306

MyFinanceLab 306 ■ KeyTerms 308 ■ Further Reading 308 ■ Problems 309 ■ Data Case 314

Contents ix

			_					
ПΛ	Г	- A	П			$\boldsymbol{\Gamma}$		TURN
РΔ	В	4	м	1	Δ	,	REI	пыни

Chapter 10 Capital Markets and the Pricing of Risk 318

10.1 Risk and Return: Insights from 89 Years of Investor History 319

10.2 Common Measures of Risk and Return 322

Probability Distributions 322
Expected Return 322
Variance and Standard Deviation 323

10.3 Historical Returns of Stocks and Bonds 325

Computing Historical Returns 325 Average Annual Returns 327 The Variance and Volatility of Returns 329

Estimation Error: Using Past Returns to Predict the Future 330

Arithmetic Average Returns Versus Compound Annual Returns 332

10.4 The Historical Trade-Off Between Risk and Return 332

The Returns of Large Portfolios 333
The Returns of Individual Stocks 334

10.5 Common Versus Independent Risk 335

Theft Versus Earthquake Insurance: An Example 335 The Role of Diversification 336

10.6 Diversification in Stock Portfolios 337

Firm-Specific Versus Systematic Risk 338 No Arbitrage and the Risk Premium 339

- GLOBAL FINANCIAL CRISIS
 Diversification Benefits During
 Market Crashes 341
- COMMON MISTAKE A Fallacy of Long-Run Diversification 342

10.7 Measuring Systematic Risk 343

Identifying Systematic Risk: The Market Portfolio 343

Sensitivity to Systematic Risk: Beta 343

10.8 Beta and the Cost of Capital 346

Estimating the Risk Premium 346

■ COMMON MISTAKE
Beta Versus Volatility 346

The Capital Asset Pricing Model 348

MyFinanceLab 348 ■ KeyTerms 350 ■ Further Reading 350 ■ Problems 350 ■ Data Case 355

Chapter 11 Optimal Portfolio Choice and the Capital Asset Pricing Model 357

11.1 The Expected Return of a Portfolio 358

11.2 The Volatility of a Two-Stock Portfolio 359

Combining Risks 359
Determining Covariance and Correlation 360

COMMON MISTAKE
 Computing Variance, Covariance, and Correlation in Excel 362

Computing a Portfolio's Variance and Volatility 363

11.3 The Volatility of a Large Portfolio 365

Large Portfolio Variance 365

Diversification with an Equally Weighted Portfolio 366

■ INTERVIEW with John Powers 368
Diversification with General
Portfolios 369

11.4 Risk Versus Return: Choosing an Efficient Portfolio 369

Efficient Portfolios with Two Stocks 370
The Effect of Correlation 372
Short Sales 373
Efficient Portfolios with Many
Stocks 374

■ NOBEL PRIZES Harry Markowitz and James Tobin 375

11.5 Risk-Free Saving and Borrowing 377

Investing in Risk-Free Securities 377
Borrowing and Buying Stocks
on Margin 378
Identifying the Tangent Portfolio 379

11.6 The Efficient Portfolio and Required Returns 381

Portfolio Improvement: Beta and the Required Return 381 Expected Returns and the Efficient Portfolio 383

11.7 The Capital Asset Pricing Model 385

The CAPM Assumptions 385
Supply, Demand, and the Efficiency of the Market Portfolio 386
Optimal Investing: The Capital Market Line 386

11.8 Determining the Risk Premium 387

Market Risk and Beta 387

■ NOBEL PRIZE William Sharpe on the CAPM 389

x Contents

The Security Market Line 390 Beta of a Portfolio 390 Summary of the Capital Asset Pricing Model 392

MyFinanceLab 392 ■ KeyTerms 395 ■ Further Reading 395 ■ Problems 396 ■ Data Case 402

Appendix The CAPM with Differing Interest Rates 404

The Efficient Frontier with Differing Saving and Borrowing Rates 404

The Security Market Line with Differing Interest Rates 404

Chapter 12 Estimating the Cost of Capital 407

12.1 The Equity Cost of Capital 408

12.2 The Market Portfolio 409

Constructing the Market Portfolio 409 Market Indexes 409

Value-Weighted Portfolios and Rebalancing 410

The Market Risk Premium 411

12.3 Beta Estimation 413

Using Historical Returns 413 Identifying the Best-Fitting Line 415 Using Linear Regression 416

■ Why Not Estimate Expected Returns Directly? 417

12.4 The Debt Cost of Capital 417

Debt Yields Versus Returns 417

■ COMMON MISTAKE Using the Debt Yield as Its Cost of Capital 418 Debt Betas 419

12.5 A Project's Cost of Capital 420

All-Equity Comparables 420 Levered Firms as Comparables 421 The Unlevered Cost of Capital 421 Industry Asset Betas 423

12.6 Project Risk Characteristics and Financing 425

Differences in Project Risk 425

■ COMMON MISTAKE Adjusting for Execution Risk 427

Financing and the Weighted Average Cost of Capital 427

- INTERVIEW with Shelagh Glaser 428
- COMMON MISTAKE
 Using a Single Cost of Capital in Multi-Divisional Firms 429

12.7 Final Thoughts on Using the CAPM 430

MyFinanceLab 431 ■ KeyTerms 433 ■ Further Reading 433 ■ Problems 434 ■ Data Case 438

Appendix Practical Considerations When Forecasting Beta 439

Time Horizon 439
The Market Proxy 439
Beta Variation and Extrapolation 439
Outliers 440

- COMMON MISTAKE Changing the Index to Improve the Fit 441
- USING EXCEL Estimating Beta Using Excel 442

Other Considerations 443

Chapter 13 Investor Behavior and Capital Market Efficiency 445

13.1 Competition and Capital Markets 446

Identifying a Stock's Alpha 446
Profiting from Non-Zero Alpha Stocks 447

13.2 Information and Rational Expectations 448

Informed Versus Uninformed Investors 448
Rational Expectations 449

13.3 The Behavior of Individual Investors 450

Underdiversification and Portfolio Biases 450 Excessive Trading and Overconfidence 451 Individual Behavior and Market Prices 453

13.4 Systematic Trading Biases 453

Hanging on to Losers and the Disposition Effect 453

■ NOBEL PRIZE Kahneman and Tversky's Prospect Theory 454 Investor Attention, Mood, and Experience 454 Herd Behavior 455 Implications of Behavioral Biases 455

13.5 The Efficiency of the Market Portfolio 456

Trading on News or Recommendations 456

■ NOBEL PRIZE The 2013 Prize: An Enigma? 458

Contents xi

The Performance of Fund	Managers	458
The Winners and Losers	461	

13.6 Style-Based Techniques and the Market Efficiency Debate 462

Size Effects 462

■ INTERVIEW with Jonathan Clements 464

Momentum 466

 Market Efficiency and the Efficiency of the Market Portfolio 467
 Implications of Positive-Alpha Trading Strategies 467

13.7 Multifactor Models of Risk 469

Using Factor Portfolios 470
Selecting the Portfolios 471
The Cost of Capital with Fama-French-Carhart Factor Specification 472

13.8 Methods Used in Practice 474

Financial Managers 474 Investors 475

MyFinanceLab 476 ■ KeyTerms 478 ■ Further Reading 478 ■ Problems 479

Appendix Building a Multifactor Model 485

PART 5 CAPITAL STRUCTURE

Chapter 14 Capital Structure in a Perfect Market 488

14.1 Equity Versus Debt Financing 489

Financing a Firm with Equity 489
Financing a Firm with Debt
and Equity 490
The Effect of Leverage on Risk
and Return 491

14.2 Modigliani-Miller I: Leverage, Arbitrage, and Firm Value 493

MM and the Law of One Price 493
Homemade Leverage 493
MM and the Real World 494
The Market Value Balance Sheet 495
Application: A Leveraged
Recapitalization 496

14.3 Modigliani-Miller II: Leverage, Risk, and the Cost of Capital 498

Leverage and the Equity Cost of Capital 498

Capital Budgeting and the Weighted Average Cost of Capital 499

■ COMMON MISTAKE
Is Debt Better Than Equity? 502

Computing the WACC with Multiple Securities 502

Levered and Unlevered Betas 502

■ NOBEL PRIZE Franco Modigliani and Merton Miller 504

14.4 Capital Structure Fallacies 505

Leverage and Earnings per Share 505

GLOBAL FINANCIAL CRISIS Bank Capital Regulation and the ROE Fallacy 507

Equity Issuances and Dilution 508

14.5 MM: Beyond the Propositions 509

MyFinanceLab 510 ■ KeyTerms 511 ■ Further Reading 511 ■ Problems 512 ■ Data Case 516

Chapter 15 Debt and Taxes 519

15.1 The Interest Tax Deduction 520

15.2 Valuing the Interest Tax Shield 522

The Interest Tax Shield and Firm Value 522

■ Pizza and Taxes 523

The Interest Tax Shield with Permanent Debt 523

The Weighted Average Cost of Capital with Taxes 524

■ The Repatriation Tax: Why Some Cash-Rich Firms Borrow 525

The Interest Tax Shield with a Target Debt-Equity Ratio 526

15.3 Recapitalizing to Capture the Tax Shield 528

The Tax Benefit 528
The Share Repurchase 529
No Arbitrage Pricing 529
Analyzing the Recap: The Market Value
Balance Sheet 530

15.4 Personal Taxes 531

Including Personal Taxes in the Interest Tax Shield 531

Valuing the Interest Tax Shield with Personal Taxes 534

Determining the Actual Tax Advantage of Debt 535

Cutting the Dividend Tax Rate 535

15.5 Optimal Capital Structure with Taxes 536

Do Firms Prefer Debt? 536 Limits to the Tax Benefit of Debt 539

■ INTERVIEW with Andrew Balson 540 Growth and Debt 541
Other Tax Shields 542
The Low Leverage Puzzle 542

Employee Stock Options 544

MyFinanceLab 544 ■ KeyTerms 545 ■ Further Reading 545 ■ Problems 546 ■ Data Case 550

Chapter 16 Financial Distress, Managerial Incentives, and Information 551

16.1 Default and Bankruptcy in a Perfect Market 552

Armin Industries: Leverage and the Risk of Default 552
Bankruptcy and Capital Structure 553

16.2 The Costs of Bankruptcy and Financial Distress 554

The Bankruptcy Code 555
Direct Costs of Bankruptcy 555
Indirect Costs of Financial
Distress 556

■ GLOBAL FINANCIAL CRISIS
The Chrysler Prepack 559

16.3 Financial Distress Costs and Firm Value 560

Armin Industries: The Impact of Financial Distress Costs 560
Who Pays for Financial Distress Costs? 560

16.4 Optimal Capital Structure: The Trade-Off Theory 562

The Present Value of Financial Distress Costs 562
Optimal Leverage 563

16.5 Exploiting Debt Holders: The Agency Costs of Leverage 565

Excessive Risk-Taking and Asset Substitution 565

Debt Overhang and Under-Investment 566

GLOBAL FINANCIAL CRISIS
 Bailouts, Distress Costs, and Debt
 Overhang 567

Agency Costs and the Value of Leverage 568

The Leverage Ratchet Effect 569

Debt Maturity and Covenants 570

Why Do Firms Go Bankrupt? 570

16.6 Motivating Managers: The Agency Benefits of Leverage 571

Concentration of Ownership 572

Reduction of Wasteful Investment 572

- Excessive Perks and Corporate Scandals 573
- GLOBAL FINANCIAL CRISIS

 Moral Hazard, Government Bailouts,
 and the Appeal of Leverage 574

Leverage and Commitment 575

16.7 Agency Costs and the Trade-Off Theory 575

The Optimal Debt Level 576 Debt Levels in Practice 577

16.8 Asymmetric Information and Capital Structure 577

Leverage as a Credible Signal 577 Issuing Equity and Adverse Selection 579

■ NOBEL PRIZE The 2001 Nobel Prize in Economics 581

Implications for Equity Issuance 581
Implications for Capital Structure 582

16.9 Capital Structure: The Bottom Line 585

MyFinanceLab 586 ■ KeyTerms 588 ■ Further Reading 588 ■ Problems 588

Chapter 17 Payout Policy 597

17.1 Distributions to Shareholders 598

Dividends 598 Share Repurchases 600

17.2 Comparison of Dividends and Share Repurchases 601

Alternative Policy 1: Pay Dividend with Excess Cash 601
Alternative Policy 2: Share Repurcha

Alternative Policy 2: Share Repurchase (No Dividend) 602

■ COMMON MISTAKE Repurchases and the Supply of Shares 604

Alternative Policy 3: High Dividend (Equity Issue) 604

Modigliani-Miller and Dividend Policy Irrelevance 605

■ COMMON MISTAKE The Bird in the Hand Fallacy 606

Dividend Policy with Perfect Capital Markets 606

17.3 The Tax Disadvantage of Dividends 606

Taxes on Dividends and Capital Gains 607 Optimal Dividend Policy with Taxes 608

xiii

17.4	Dividend (Capture	and	Tax
	Clienteles	610		

The Effective Dividend Tax Rate 610
Tax Differences Across Investors 611
Clientele Effects 612

■ INTERVIEW with John Connors 613

17.5 Payout Versus Retention of Cash 615

Retaining Cash with Perfect Capital Markets 616 Taxes and Cash Retention 617 Adjusting for Investor Taxes 618 Issuance and Distress Costs 619 Agency Costs of Retaining Cash 620

17.6 Signaling with Payout Policy 622

Dividend Smoothing 622 Dividend Signaling 623

Royal & SunAlliance's
 Dividend Cut 624

 Signaling and Share Repurchases 624

17.7 Stock Dividends, Splits, and Spin-Offs 626

Stock Dividends and Splits 626 Spin-Offs 628

Berkshire Hathaway'sA & B Shares 629

MyFinanceLab 630 ■ KeyTerms 631 ■ Further Reading 632 ■ Problems 632 ■ Data Case 636

PART 6 ADVANCED VALUATION

Chapter 18 Capital Budgeting and Valuation with Leverage 640

18.1 Overview of Key Concepts 641

18.2 The Weighted Average Cost of Capital Method 642

■ INTERVIEW with Zane Rowe 643 Using the WACC to Value a Project 644 Summary of the WACC Method 645 Implementing a Constant Debt-Equity Ratio 646

18.3 The Adjusted Present Value Method 648

The Unlevered Value of the Project 648 Valuing the Interest Tax Shield 649 Summary of the APV Method 650

18.4 The Flow-to-Equity Method 652

Calculating the Free Cash Flow to Equity 652

Valuing Equity Cash Flows 653

■ What Counts as "Debt"? 654

Summary of the Flow-to-Equity

Method 654

18.5 Project-Based Costs of Capital 655

Estimating the Unlevered Cost of Capital 656
Project Leverage and the Equity Cost of Capital 656
Determining the Incremental Leverage of a Project 658

■ COMMON MISTAKE
Re-Levering the WACC 658

18.6 APV with Other Leverage Policies 660

Constant Interest Coverage Ratio 660
Predetermined Debt Levels 661
A Comparison of Methods 663

18.7 Other Effects of Financing 663

Issuance and Other Financing Costs 663
Security Mispricing 664
Financial Distress and Agency Costs 665
GLOBAL FINANCIAL CRISIS
Government Loan Guarantees 666

18.8 Advanced Topics in Capital Budgeting 666

Periodically Adjusted Debt 667
Leverage and the Cost of Capital 669
The WACC or FTE Method with Changing
Leverage 671
Personal Taxes 672

MyFinanceLab 674 ■ KeyTerms 676 ■ Further Reading 676 ■ Problems 677 ■ Data Case 683

Appendix Foundations and Further Details 685

Deriving the WACC Method 685
The Levered and Unlevered
Cost of Capital 686
Solving for Leverage and Value
Simultaneously 687
The Residual Income and Economic Value
Added Valuation Methods 689

Chapter 19 Valuation and Financial Modeling: A Case Study 691

19.1 Valuation Using Comparables 692

19.2 The Business Plan 694

Operational Improvements 694 Capital Expenditures: A Needed

xiv C	ontents		
	Expansion 695 Working Capital Management 696 Capital Structure Changes: Levering Up 696	20.3 20.4	Put-Call Parity 736 Factors Affecting Option Prices 739 Strike Price and Stock Price 739
19.3	Building the Financial Model 697 Forecasting Earnings 697 ■ INTERVIEW with		Arbitrage Bounds on Option Prices 739 Option Prices and the Exercise Date 739 Option Prices and Volatility 740
	Joseph L. Rice, III 698 Working Capital Requirements 700 Forecasting Free Cash Flow 701	20.5	Exercising Options Early 741 Non-Dividend-Paying Stocks 741 Dividend-Paying Stocks 743
	■ USING EXCEL Summarizing Model Outputs 703 The Balance Sheet and Statement of Cash Flows (Optional) 704 ■ USING EXCEL Auditing Your Financial Model 706	20.6	Options and Corporate Finance 745 Equity as a Call Option 745 Debt as an Option Portfolio 746 Credit Default Swaps 746 GLOBAL FINANCIAL CRISIS Credit Default Swaps 747
19.4	Estimating the Cost of Capital 707 CAPM-Based Estimation 707 Unlevering Beta 708		Pricing Risky Debt 748 Agency Conflicts 749
19.5	Ideko's Unlevered Cost of Capital 708 Valuing the Investment 709 The Multiples Approach to Continuation Value 710		MyFinanceLab 750 ■ KeyTerms 751 ■ Further Reading 751 ■ Problems 751 ■ Data Case 756
	The Discounted Cash Flow Approach to Continuation Value 711	Chapter 21	Option Valuation 757
	■ COMMON MISTAKE Continuation Values and Long-Run Growth 713 APV Valuation of Ideko's Equity 713	21.1	The Binomial Option Pricing Model 758
	A Reality Check 714 COMMON MISTAKE Missing Assets or Liabilities 714 IRR and Cash Multiples 715		A Two-State Single-Period Model 758 The Binomial Pricing Formula 760 A Multiperiod Model 761 Making the Model Realistic 765
19.6	Sensitivity Analysis 716	21.2	The Black-Scholes Option Pricing Model 766
Appendix	MyFinanceLab 717 ■ KeyTerms 718 ■ Further Reading 718 ■ Problems 719 Compensating Management 721		The Black-Scholes Formula 766 ■ INTERVIEW with Myron S. Scholes 767 Implied Volatility 772 ■ GLOBAL FINANCIAL CRISIS
PART 7	OPTIONS		The VIX Index 773 The Replicating Portfolio 774
Chapter 20	Financial Options 724	21.3	Risk-Neutral Probabilities 776
20.1	Option Basics 725 Understanding Option Contracts 725 Interpreting Stock Option Quotations 725 Options on Other Financial Securities 727		A Risk-Neutral Two-State Model 776 Implications of the Risk-Neutral World 776 Risk-Neutral Probabilities and Option Pricing 777
20.2		21.4	Risk and Return of an Option 779
	Long Position in an Option Contract 728 Short Position in an Option Contract 729 Profits for Holding an Option to Expiration 731 Returns for Holding an Option to Expiration 732	21.5	Corporate Applications of Option Pricing 781 Beta of Risky Debt 781 COMMON MISTAKE Valuing Employee Stock Options 784 NOBEL PRIZE The 1997 Nobel Prize

Combinations of Options 733

■ NOBEL PRIZE The 1997 Nobel Prize in Economics 785

Chantar 22	Agency Costs of Debt 785 MyFinanceLab 786 Key Terms 788 Further Reading 788 Problems 788 Real Options 793		Venture Capital Investing 834 Venture Capital Financing Terms 836 ■ COMMON MISTAKE Misinterpreting Start-Up Valuations 836 ■ From Launch to Liquidity 838 Exiting an Investment in a Private
-	•	00.0	Company 840
22.1	Real Versus Financial Options 794 Decision Tree Analysis 794 Representing Uncertainty 795 Real Options 796 Solving Decision Trees 796	23.2	The Initial Public Offering 840 Advantages and Disadvantages of Going Public 840 Types of Offerings 841 The Mechanics of an IPO 843 Google's IPO 843
22.3	The Option to Delay: Investment as a Call Option 797	23.3	IPO Puzzles 848
	An Investment Option 797 Why Are There Empty Lots in Built-Up Areas of Big Cities? 800 Factors Affecting the Timing of Investment 801 Investment Options and Firm Risk 802 GLOBAL FINANCIAL CRISIS Uncertainty, Investment, and the Option to Delay 803	23.4	Underpricing 848 Cyclicality 851 ■ GLOBAL FINANCIAL CRISIS Worldwide IPO Deals in 2008–2009 852 Cost of an IPO 852 Long-Run Underperformance 853 The Seasoned Equity Offering 854 The Mechanics of an SEO 854
22.4	Options 804 Valuing Growth Potential 804 The Option to Expand 806 ■ INTERVIEW with Scott Mathews 807		Price Reaction 856 Issuance Costs 857 MyFinanceLab 857 ■ KeyTerms 858 Further Reading 859 ■ Problems 860 Data Case 863
22.5	The Option to Abandon 808 Investments with Different Lives 810	Chapter 24	Debt Financing 865
22.3	Equivalent Annual Benefit Method 811	24.1	Corporate Debt 866 Public Debt 866
22.6	Optimally Staging Investments 812		Private Debt 870
22.7	Rules of Thumb 815 The Profitability Index Rule 816 The Hurdle Rate Rule 816 ■ The Option to Repay a Mortgage 818 Key Insights from Real Options 819 MyFinanceLab 819 ■ Key Terms 821 ■ Further Reading 821 ■ Problems 821		Other Types of Debt 871 Sovereign Debt 871 Municipal Bonds 873 Detroit's Art Museum at Risk 873 Asset-Backed Securities 874 GLOBAL FINANCIAL CRISIS CDOs, Subprime Mortgages, and the Financial Crisis 874
DART 8	LONG-TERM FINANCING		Bond Covenants 876
IAIII 0	LONG-I LIMIT INAMOING	24.4	Repayment Provisions 877 Call Provisions 877
23.1	Raising Equity Capital 828 Equity Financing for Private Companies 829 Sources of Funding 829 Crowdfunding: The Wave of the Future? 830		■ New York City Calls Its Municipal Bonds 879 Sinking Funds 881 Convertible Provisions 881 MyFinanceLab 883 ■ KeyTerms 884 Further Reading 885 ■ Problems 885
	■ INTERVIEW with Kevin Laws 831		Data Case 886

Cha	ntar 25	Loocina	ı 889
GIIa	pter 25	Leasing	J OOJ

25.1 The Basics of Leasing 890

Examples of Lease Transactions 890 Lease Payments and Residual Values 891

Leases Versus Loans 892

Calculating Auto Lease Payments 893

End-of-Term Lease Options 893 Other Lease Provisions 895

25.2 Accounting, Tax, and Legal Consequences of Leasing 895

Lease Accounting 896

Operating Leases at Alaska Air Group 897

The Tax Treatment of Leases 898 Leases and Bankruptcy 899

■ Synthetic Leases 900

25.3 The Leasing Decision 900

Cash Flows for a True Tax Lease 901 Lease Versus Buy (An Unfair Comparison) 902 Lease Versus Borrow (The Right Comparison) 903 Evaluating a True Tax Lease 905 Evaluating a Non-Tax

25.4 Reasons for Leasing 906

Lease 906

Valid Arguments for Leasing 907

■ INTERVIEW with Mark Long 909 Suspect Arguments for Leasing 910

MyFinanceLab 911 ■ Key Terms 912 ■ Further Reading 912 ■ Problems 913

PART 9 SHORT-TERM FINANCING

Chapter 26 Working Capital Management 918

26.1 Overview of Working Capital 919

The Cash Cycle 919
Firm Value and Working Capital 921

26.2 Trade Credit 922

Trade Credit Terms 922
Trade Credit and Market Frictions 922
Managing Float 923

26.3 Receivables Management 924

Determining the Credit Policy 924 Monitoring Accounts Receivable 925

26.4 Payables Management 927

Determining Accounts Payable Days Outstanding 927 Stretching Accounts Payable 928

26.5 Inventory Management 928

Benefits of Holding Inventory 929 Costs of Holding Inventory 929

26.6 Cash Management 930

Motivation for Holding Cash 930 Alternative Investments 931

■ Hoarding Cash 931

MyFinanceLab 933 ■ KeyTerms 934 ■ Further Reading 934 ■ Problems 935 ■ Data Case 938

Chapter 27 Short-Term Financial Planning 941

27.1 Forecasting Short-Term Financing Needs 942

Seasonalities 942 Negative Cash Flow Shocks 945 Positive Cash Flow Shocks 946

27.2 The Matching Principle 947

Permanent Working Capital 947 Temporary Working Capital 947 Financing Policy Choices 948

27.3 Short-Term Financing with Bank Loans 949

Single, End-of-Period Payment Loan 949 Line of Credit 949 Bridge Loan 950 Common Loan Stipulations and Fees 950

27.4 Short-Term Financing with Commercial Paper 952

■ GLOBAL FINANCIAL CRISIS
Short-Term Financing in Fall 2008 953

27.5 Short-Term Financing with Secured Financing 954

Accounts Receivable as Collateral 954

A Seventeenth-Century Financing Solution 954

Inventory as Collateral 955

Loan Guarantees: The Ex-Im Bank Controversy 956

MyFinanceLab 957 ■ KeyTerms 958 ■ Further Reading 958 ■ Problems 959

xvii

PART 10 SPECIAL TOPICS

Chapter 28 Mergers and Acquisitions 962

28.1 Background and Historical Trends 963

Merger Waves 963
Types of Mergers 965

28.2 Market Reaction to a Takeover 965

28.3 Reasons to Acquire 966

Economies of Scale and Scope 967
Vertical Integration 967
Expertise 967
Monopoly Gains 968
Efficiency Gains 968
Tax Savings from Operating Losses 969
Diversification 970
Earnings Growth 970
Managerial Motives to Merge 971

28.4 Valuation and the Takeover Process 972

Valuation 973
The Offer 974
Merger "Arbitrage" 975
Tax and Accounting Issues 976
Board and Shareholder Approval 977

28.5 Takeover Defenses 978

Poison Pills 978
Staggered Boards 979
White Knights 980
Golden Parachutes 981
Recapitalization 981
Other Defensive Strategies 981
Regulatory Approval 982

Weyerhaeuser's Hostile Bid for Willamette Industries 982

28.6 Who Gets the Value Added from a Takeover? 983

The Free Rider Problem 983

Toeholds 984

The Leveraged Buyout 984

The Leveraged Buyout of RJR-Nabisco by KKR 985

The Freezeout Merger 987

Competition 988

MyFinanceLab 988 KeyTerms 990

Further Reading 990 ■ Problems 990

Chapter 29 Corporate Governance 993

29.1 Corporate Governance and Agency Costs 994

29.2 Monitoring by the Board of Directors and Others 995

Types of Directors 995
Board Independence 995
Board Size and Performance 997
Other Monitors 997

29.3 Compensation Policies 998

Stock and Options 998
Pay and Performance Sensitivity 998

29.4 Managing Agency Conflict 1000

Direct Action by Shareholders 1000
■ Shareholder Activism at *The New York Times* 1001
Management Entrenchment 1002
The Threat of Takeover 1003

29.5 Regulation 1003

The Sarbanes-Oxley Act 1004
■ INTERVIEW with
Lawrence E. Harris 1005
The Cadbury Commission 1006
Dodd-Frank Act 1007
Insider Trading 1007
■ Martha Stewart and ImClone 1008

29.6 Corporate Governance Around the World 1008

Protection of Shareholder Rights 1008
Controlling Owners and Pyramids 1009
The Stakeholder Model 1011
Cross-Holdings 1012

29.7 The Trade-Off of Corporate Governance 1013

MyFinanceLab 1013 ■ KeyTerms 1015 ■ Further Reading 1015 ■ Problems 1015

Chapter 30 Risk Management 1017

30.1 Insurance 1018

The Role of Insurance:
An Example 1018
Insurance Pricing in a
Perfect Market 1018
The Value of Insurance 1020
The Costs of Insurance 1022
The Insurance Decision 1024

xviii Contents

30.2 Commodity Price Risk 1024

Hedging with Vertical Integration and Storage 1025 Hedging with Long-Term Contracts 1025 Hedging with Futures Contracts 1027

- COMMON MISTAKE Hedging Risk 1029
- Differing Hedging Strategies 1030 Deciding to Hedge Commodity Price Risk 1030

30.3 Exchange Rate Risk 1031

Exchange Rate Fluctuations 1031
Hedging with Forward Contracts 1032
Cash-and-Carry and the Pricing
of Currency Forwards 1033

■ GLOBAL FINANCIAL CRISIS
Arbitrage in Currency Markets? 1035
Hedging with Options 1037

30.4 Interest Rate Risk 1041

Interest Rate Risk Measurement:
Duration 1041

Duration-Based Hedging 1043

Swap-Based Hedging 1046

The Savings and Loan Crisis 1048

MyFinanceLab 1050 ■ KeyTerms 1052 ■ Further Reading 1052 ■ Problems 1053

Chapter 31 International Corporate Finance 1059

31.1 Internationally Integrated Capital Markets 1060

31.2 Valuation of Foreign Currency Cash Flows 1061

WACC Valuation Method in Domestic Currency 1062 Using the Law of One Price as a Robustness Check 1064

31.3 Valuation and International Taxation 1065

Single Foreign Project with Immediate Repatriation of Earnings 1066 Multiple Foreign Projects and Deferral of Earnings Repatriation 1066

31.4 Internationally Segmented Capital Markets 1067

Differential Access to Markets 1067 Macro-Level Distortions 1068 Implications 1069

31.5 Capital Budgeting with Exchange Risk 1070

■ INTERVIEW with Bill Barrett 1071

MyFinanceLab 1073 ■ KeyTerms 1074 ■ Further Reading 1074 ■ Problems 1075 ■ Data Case 1077

Glossary 1079

Index 1099

Bridging Theory and Practice

GLOBAL FINANCIAL CRISIS European Sovereign Debt Yields: A Puzzle

Before the EMU created the curo as a single European currency, the yields of sovereign debt issued by European cuntries varied widely. These variations primarily reflected
differences in inflation expectations and currency risk (see
Figure 6.6). However, after the monetary union was put in
place at the end of 1998, the yields all essentially converged to
the yield on German government bonds. Investors seemed to
conclude that there was little distinction between the debt of
the European countries in the union—they seemed to feel that
all countries in the union were essentially exposed to the same
default, inflation and currency risk and thus equally "safe."
Presumably, investors believed that an ourtiple tdefault
was unthinkable: They apparently believed that member conclude that there was little distinction between the debt of the European countries in the union—they seemed to feel that all countries in the union were essentially exposed to the same default, inflation and currency risk and thus equally "safe." Presumably, investors believed that an outright default was unthinkable: They apparently believed that member

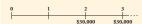
COMMON MISTAKE Discounting One Too Many Times

The perpetuity formula assumes that the first payment cocurs at the end of the first period (at date 1). Sometimes perpetuities have cash flows that start later in the future. In this case, we can adapt the perpetuity formula to compute the present value, but we need to do so carefully to avoid a compute of the period of the of the period

common mistake.

To illustrate, consider the MBA graduation party described in Example 4.7. Rather than starring immediately, suppose that the first party will be held two years motoday (for the current entering class). How would this delay hange the amount of the donation required?

Now the timeline looks like this:



We need to determine the present value of these cash flows, as it tells us the amount of money in the bank needed today to finance the future parties. We cannot apply the perpetuity formula directly, however, because these cash flows are not exactly a perpetuity as we defined it. Specifically, the cash flow in the first period is "missing." But consider the situation on date 1—art that point, the first party is one period



we need to invest today to have \$375,000 in one year? This is a simple present value calculation:

PV= \$375,000/1.08 = \$347,222 today

A common mistake is to discount the \$375,000 twice because the first party is in two periods. Remember—the present value formula for the perpetuity already discounts the cath flust so more period prior to the first eath fluw. Keep in mind that this common mistake may be made with perpetuits, annutities, annutities, and all of the other special cases discussed in this section. All of these formulas discount the cash flows to one period prior to the first cash flow.

Kevin M. Warsh, a lecturer at Stanford's distinguished visiting fellow at the Hoover Institution, was a Federal Reserve governor from 2006 to 2011, serving as chief liaison

QUESTION: What are the main policy instruments used by central banks to control

INTERVIEW WITH KEVIN M. WARSH



wherewithal of each other. One effective, innovative tool, the Tern Austron Facility (TAF), stimulated the economy by providing cheap and readily available term funding to banks, large and small, on the front lines of the economy, thus encouraging them to extend credit to businesses and consumers. After reducing the policy rate to near zero to help review the economy, the Fed instituted two Quantitative Easing (QE) programs—special purchases of government and agency securities—to increase money supply, promote lending, and according to some proponents, increase pricase of riskier proponents, increase prices of riskier

proponents, increase prices of riskier assets. Fed also addressed the global financial crisis by establishing temporary control bank liquidity snap line with the European Central Bank and other major central bank. Si and the financial crisis special parks of solidar funding for its custon est by wapping leuros for dollars funding for its custon est by wapping leuros for dollars or another currency and agreeing to reverse the swap at a later date. The Fed does not take exchange rate risk, but it is subject to the credit risk of its central bank counterparty.

QUESTION: What tools is the European Central Bank (ECB) using to address the sovereign debt crisis? How does approach company to the 2007–2009

Focus on the Financial Crisis and Sovereign **Debt Crisis**

Global Financial Crisis boxes reflect the reality of the recent financial crisis and ongoing sovereign debt crisis, noting lessons learned. Twenty-two boxes across the book illustrate and analyze key details.

The Law of One Price as the Unifying

Valuation Framework

The Law of One Price framework reflects the modern idea that the absence of arbitrage is the unifying concept of valuation. This critical insight is introduced in Chapter 3, revisited in each part opener, and integrated throughout the text-motivating all major concepts and connecting theory to practice.

Study Aids with a Practical Focus

To be successful, students need to master the core concepts and learn to identify and solve problems that today's practitioners face.

Common Mistakes boxes alert students to frequently made mistakes stemming from misunderstanding core concepts and calculations—in the classroom and in the field.

EXAMPLE 4.14 Evaluating an Annuity with Monthly Cash Flows

Worked Examples

accompany every important concept using a step-by-step procedure that guides students through the solution process. Clear labels make them easy to find for help with homework and studying.

Froulant You are about to purchase a new car and have two options to pay for it. You can pay \$20,000 in cash immediately, or you can get a loan that requires you to pay \$500 cach month for the next 48 months (four years). If the monthly interest rate you earn on your cash is 0.5%, which option should you take? $PV(48\text{-period annuity of }\$500) = \$500 \times \frac{1}{0.005} \left(1 - \frac{1}{1.005^{48}}\right)$ = \$21,290

Thus, taking the loan is equivalent to paying \$21,290 today, which is costlier than paying cash You should pay cash for the car.

Applications that Reflect Real Practice

Corporate Finance features actual companies and leaders in the field.

Interviews with notable practitioners—six new for this edition—highlight leaders in the field and address the effects of the

General Interest boxes highlight timely material from financial publications that shed light on business problems and realcompany practices.

Teaching Students to Think Finance

With a consistency in presentation and an innovative set of learning aids, *Corporate Finance* simultaneously meets the needs of both future financial managers and non-financial managers. This textbook truly shows every student how to "think finance."

Simplified Presentation of Mathematics

One of the hardest parts of learning finance is mastering the jargon, math, and non-standardized notation. *Corporate Finance* systematically uses:

Notation Boxes: Each chapter opens by defining the variables and acronyms used in the chapter as a "legend" for students' reference.

Timelines: Introduced in Chapter 4, timelines are emphasized as the important first step in solving *every* problem that involves cash flows.

Numbered and Labeled Equations: The first time a full equation is given in notation form it is numbered. Key equations are titled and revisited in the chapter summary.

Using Excel Boxes: Provide hands-on instruction of Excel techniques and include screenshots to serve as a guide for students.

Spreadsheet Tables: Select tables are available as Excel files, — enabling students to change inputs and manipulate the underlying calculations.


Practice Finance to Learn Finance

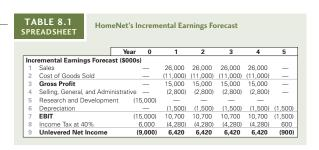
Working problems is the proven way to cement and demonstrate an understanding of finance.

Concept Check questions at the end of each section enable students to test their understanding and target areas in which they need further review.

End-of-chapter problems written personally by Jonathan Berk and Peter DeMarzo offer instructors the opportunity to assign first-rate materials to students for homework and practice with the confidence that the problems are consistent with chapter content. Both the problems and solutions, which also were written by the authors, have been class-tested and accuracy-checked to ensure quality.

Data Cases present in-depth scenarios in a business setting with questions designed to guide students' analysis. Many questions involve the use of Internet resources and Excel techniques.





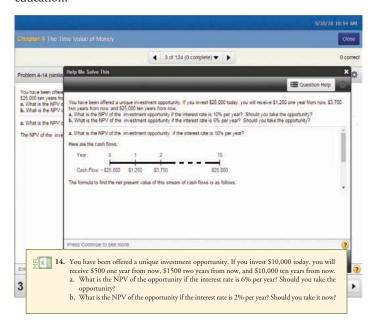
Data Case This is your second interview with a prestigious brokerage firm for a job as an equity analyst. You survived the monring interviews with the department manager and the Vice President of Equity, Encything has gone so well that they want to ten your ability an an autist. You are seried in a room that they want to ten your ability an an autist. You are seried in a room that well on initiates to complete the following task: 1. Download the annual income statements, balance sheets, and cash flow statements for the last flour friead years from Market Wards (new morningstat com). Enter each company's stock symbol and then go to "financials". Export the statements to Excl by clicking the export button. 2. Find historical stock prices for each firm from Yahoo Finance (finance; abone com). Enter your stock symbol, click "Historical Prices" in the left column, and enter the proper date range to cover the last day of the month corresponding to the date of each financial statement. Use the closing stock prices (not the adjusted close). To calculate the firm's market capitalization at each date, multiply the number of shares outstanding thee "Basic" on the income statement under "Weighted Average Shares Outstanding") by the firm's historic stock price. 3. For each of the four years of statements, company the following ratios for each firm: Valuation Ratios Price Earning Ratio (for EPS use Diluted EPS Toral) Market-to-Book Ratio Enterprice Value-to-EBITDA (For debt, include long-term and short-term debt; for cash, include marketable securities.) Profitability Ratios Operating Margin Ne Profit Margin

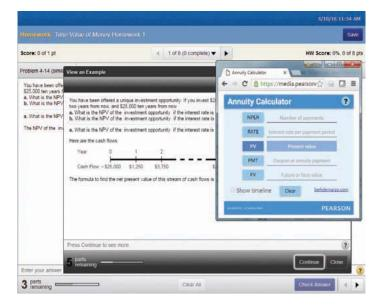
MyFinanceLab

Because practice with homework problems is crucial to learning finance, *Corporate Finance* is available with MyFinanceLab, a fully integrated homework and tutorial system. MyFinanceLab revolutionizes homework and practice with material written and developed by Jonathan Berk and Peter DeMarzo.

Online Assessment Using End-of-Chapter Problems

The seamless integration among the textbook, assessment materials, and online resources sets a new standard in corporate finance education.





- End-of-chapter problems—every single one
 —appear online. The values in the problems are
 algorithmically generated, giving students many
 opportunities for practice and mastery. Problems
 can be assigned by professors and completed
 online by students.
- Helpful tutorial tools, along with the same pedagogical aids from the text, support students as they study. Links to the eText direct students right to the material they most need to review.
- Interactive Figures—Select in-text graphs and figures—covering topics such as bonds, stock valuation, NPV, and IRR—have been digitally enhanced to allow students to interact with variables to affect outcomes and bring concepts to life.

Additional Resources in MyFinanceLab

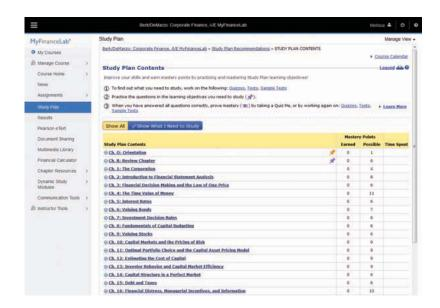
- Video clips profile high-profile firms such as Boeing, Cisco, Delta, and Intel through interviews and analysis. The videos focus on core topical areas, including capital budgeting, mergers and acquisitions, and risk and return.
- Auto-Graded Excel Projects—Using proven, field-tested technology, MyFinanceLab's new autograded Excel Projects allow instructors to seamlessly integrate Excel content into their course.
- Finance in the News provides weekly postings of a relevant and current article from a newspaper or journal article with discussion questions that are assignable in MyFinanceLab.
- Live news and video feeds from The Financial Times and ABC News provide real-time news updates.
- Author Solution Videos walk through the in-text examples using math, the financial calculator, and spreadsheets.

To learn more about MyFinanceLab, contact your local Pearson representative, www.pearsoneducation.com/replocator, or visit www.myfinancelab.com.

Hands-On Practice, Hands-Off Grading

Hands-On, Targeted Practice

Students can take pre-built Practice Tests for each chapter, and their test results will generate an individualized Study Plan. With the Study Plan, students learn to focus their energies on the topics they need to be successful in class, on exams, and, ultimately, in their careers.

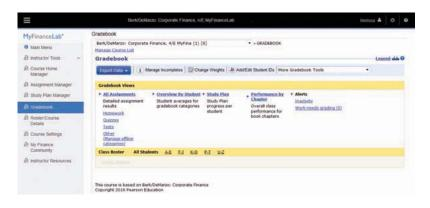


Powerful Instructor Tools

MyFinanceLab provides flexible tools that enable instructors to easily customize the online course materials to suit their needs.

■ Easy-to-Use Homework Manager.

Instructors can easily create and assign tests, quizzes, or graded homework assignments. In addition to pre-built MyFinanceLab questions, the Test Bank is also available so that instructors have ample material with which to create assignments.



- Flexible Gradebook. MyFinanceLab saves time by automatically grading students' work and tracking results in an online Gradebook.
- **Downloadable Classroom Resources.** Instructors also have access to online versions of each instructor supplement, including the Instructor's Manual, Solutions Manual, PowerPoint Lecture Notes, and Test Bank.

To learn more about MyFinanceLab, contact your local Pearson representative, www.pearsoneducation.com/replocator, or visit www.myfinancelab.com.

About the Authors

Jonathan Berk is the A.P. Giannini Professor of Finance at the Graduate School of Business, Stanford University and is a Research Associate at the National Bureau of Economic Research. Before coming to Stanford, he was the Sylvan Coleman Professor of Finance at Haas School of Business at the University of California, Berkeley. Prior to earning his Ph.D., he worked as an Associate at Goldman Sachs (where his education in finance really began).

Professor Berk's research interests in finance include corporate valuation, capital structure, mutual funds, asset pricing, experimental economics, and labor economics. His work has won a number of research awards including the TIAA-CREF Paul A. Samuelson Award, the Smith Breeden Prize, Best Paper of the Year in *The Review of Financial Studies*, and the FAME Research Prize. His paper, "A Critique of Size-Related Anomalies," was selected as one of the two best papers ever published in *The Review of Financial Studies*. In recognition of his influence on the practice of finance he has received the Bernstein-Fabozzi/Jacobs Levy Award, the Graham and Dodd Award of Excellence, and the Roger F. Murray Prize. He



Peter DeMarzo and Jonathan Berk

served two terms as an Associate Editor of the *Journal of Finance*, and a term as a director of the American Finance Association, the Western Finance Association, and academic director of the Financial Management Association. He is a Fellow of the Financial Management Association and a member of the advisory board of the *Journal of Portfolio Management*.

Born in Johannesburg, South Africa, Professor Berk is married, with two daughters, and is an avid skier and biker.

Peter DeMarzo is the Mizuho Financial Group Professor of Finance at the Graduate School of Business, Stanford University. He is the current Vice President of the American Finance Association and a Research Associate at the National Bureau of Economic Research. He teaches MBA and Ph.D. courses in Corporate

Finance and Financial Modeling. In addition to his experience at the Stanford Graduate School of Business, Professor DeMarzo has taught at the Haas School of Business and the Kellogg Graduate School of Management, and he was a National Fellow at the Hoover Institution.

Professor DeMarzo received the Sloan Teaching Excellence Award at Stanford and the Earl F. Cheit Outstanding Teaching Award at U.C. Berkeley. Professor DeMarzo has served as an Associate Editor for *The Review of Financial Studies, Financial Management*, and the *B.E. Journals in Economic Analysis and Policy*, as well as a director of the American Finance Association. He has served as Vice President and President of the Western Finance Association. Professor DeMarzo's research is in the area of corporate finance, asset securitization, and contracting, as well as market structure and regulation. His recent work has examined issues of the optimal design of contracts and securities, leverage dynamics and the role of bank capital regulation, and the influence of information asymmetries on stock prices and corporate investment. He has received numerous awards including the Western Finance Association Corporate Finance Award and the Barclays Global Investors/Michael Brennan best-paper award from *The Review of Financial Studies*.

Professor DeMarzo was born in Whitestone, New York, and is married with three boys. He and his family enjoy hiking, biking, and skiing.

Preface

insight: The core concepts in finance are simple and intuitive. What makes the subject challenging is that it is often difficult for a novice to distinguish between these core ideas and other intuitively appealing approaches that, if used in financial decision making, will lead to incorrect decisions. De-emphasizing the core concepts that underlie finance strips students of the essential intellectual tools they need to differentiate between good and bad decision making.

We present corporate finance as an application of a set of simple, powerful ideas. At the heart is the principal of the absence of arbitrage opportunities, or Law of One Price—in life, you don't get something for nothing. This simple concept is a powerful and important tool in financial decision making. By relying on it, and the other core principles in this book, financial decision makers can avoid the bad decisions brought to light by the recent financial crisis. We use the Law of One Price as a compass; it keeps financial decision makers on the right track and is the backbone of the entire book.

New to This Edition

We have updated all text discussions and figures, tables, data cases, and facts to accurately reflect developments in the field in the last four years. Specific highlights include the following:

- Increased coverage of early stage financing in Chapter 23 (Raising Equity Capital), including a detailed explanation of angel financing, venture capital deal terms, and an expanded explanation of typical returns investors might earn.
- Addressed the implications of negative interest rates throughout the book.
- Expanded coverage of the European debt crisis in Chapter 6 (Valuing Bonds) including a case study on the Greek default.
- Added material throughout Part 5 (Capital Structure) that relates the capital structure to the current debate on bank leverage.
- Added coverage in Chapter 1 (The Corporation) describing the ongoing changes to how stocks are traded worldwide.
- Expanded the explanation of key financial ratios in Chapter 2 (Introduction to Financial Statement Analysis) and index arbitrage in Chapter 3 (Financial Decision Making and the Law of One Price).
- Redesigned sections of Chapter 22 (Real Options) with new examples to make the exposition clearer.
- Updated the coverage in Chapter 13 (Investor Behavior and Capital Market Efficiency) to reflect recent developments in asset pricing.
- Six new practitioner interviews incorporate timely perspectives from leaders in the field related to the recent financial crisis and ongoing European sovereign debt crisis.
- Added Nobel Prize boxes to reflect the recent Nobel Prizes awarded for material covered in the book.
- Added a new Case Study, two new Data Cases, new problems and refined many others, once again personally writing and solving each one. In addition, every single problem is available in MyFinanceLab, the groundbreaking homework and tutorial system that accompanies the book.

Preface xxv

The Law of One Price as a Unifying Principle of Valuation

This book presents corporate finance as an application of a small set of simple core ideas. Modern finance theory and practice is grounded in the idea of the absence of arbitrage—or the Law of One Price—as the unifying concept in valuation. We introduce the Law of One Price concept as the basis for NPV and the time value of money in Chapter 3, *Financial Decision Making and the Law of One Price*. In the opening of each part and as pertinent throughout the remaining chapters, we relate major concepts to the Law of One Price, creating a framework to ground the student reader and connect theory to practice.

Table of Contents Overview

Corporate Finance offers coverage of the major topical areas for introductory-level MBA students as well as the depth required in a reference textbook for upper-division courses. Most professors customize their classes by selecting a subset of chapters reflecting the subject matter they consider most important. We designed this book from the outset with this need for flexibility in mind. Parts 2 through 6 are the core chapters in the book. We envision that most MBA programs will cover this material—yet even within these core chapters instructors can pick and choose.

Single quarter course: Cover Chapters 3–15; if time allows, or students are previously familiar with the time value of money, add on Chapters 16–19.

Semester-long course: Incorporate options (Chapters 20–22) and Part 10, Special Topics, chapters as desired.

Single mini-semester: Assign Chapters 3–10, 14, and 15 if time allows.

Chapter	Highlights and Changes
1 The Corporation	Introduces the corporation and its governance; updated the Dodd-Frank Act information; new interview with M. Hatheway, NASDAQ
2 Introduction to Financial Statement Analysis	Introduces key financial statements; coverage of financial ratios is centralized to prepare students to analyze financial statements holistically; new interview with Ruth Porat, Google
3 Financial Decision Making and the Law of One Price	Introduces the Law of One Price and net present value as the basis of the book's unifying framework; new box on dynamics of stock index arbitrage and high-frequency trading
4 The Time Value of Money	Introduces the mechanics of discounting with applications to personal finance; Using Excel boxes familiarizes students with spreadsheet functionality; new box on an annuity due
5 Interest Rates	Discusses key determinants of interest rates and their relation to the cost of capital; new Data Case on Florida's pension plan liability
6 Valuing Bonds	Analyzes bond prices and yields, as well as the risk of fixed-income securities as illustrated by the sovereign debt crisis; expanded Global Financial Crisis box on negative bond yields; new Case Study on Greek default
7 Investment Decision Rules	Introduces the NPV rule as the "golden rule" against which we evaluate other investment decision rules; new Data Case using NPV rule to choose between mortgage loans; introduces the use of Data Tables for sensitivity analysis
8 Fundamentals of Capital Budgeting	Provides a clear focus on the distinction between earnings and free cash flow, and shows how to build a financial model to assess the NPV of an investment decision; new Common Mistake box on the sunk cost fallacy

Chapter	Highlights and Changes
9 Valuing Stocks	Provides a unifying treatment of projects within the firm and the valuation of the firm as a whole
10 Capital Markets and the Pricing of Risk	Establishes the intuition for understanding risk and return, explains the distinction between diversifiable and systematic risk, and introduces beta and the CAPM; extensive data updates throughout to reflect current market conditions
11 Optimal Portfolio Choice and the Capital Asset Pricing Model	Presents the CAPM and develops the details of mean-variance portfolio optimization; updated examples and Data Case
12 Estimating the Cost of Capital	Demonstrates the practical details of estimating the cost of capital for equity, debt, or a project, and introduces asset betas, and the unlevered and weighted-average cos of capital; new Common Mistake box on using a single cost of capital in multi-divisional firms; new Using Excel box on estimating beta
13 Investor Behavior and Capital Market Efficiency	Examines the role of behavioral finance and ties investor behavior to the topic of market efficiency and alternative models of risk and return; expanded discussion of fund manager performance; updated interview with Jonathan Clements, former columnist at <i>WSJ</i>
14 Capital Structure in a Perfect Market	Presents Modigliani and Miller's results and introduces the market value balance sheet, discussion of important leverage fallacies with application to bank capital regulation
15 Debt and Taxes	Analyzes the tax benefits of leverage, including the debt tax shield and the after-tax WACC; new box on the repatriation tax controversy
16 Financial Distress, Managerial Incentives, and Information	Examines the role of asymmetric information and introduces the debt overhang and leverage ratchet effect
17 Payout Policy	Considers alternative payout policies including dividends and share repurchases; analyzes the role of market imperfections in determining the firm's payout policy; updated discussion of corporate cash retention
18 Capital Budgeting and Valuation with Leverage	Develops in depth the three main methods for capital budgeting with leverage and market imperfections: the weighted average cost of capital (WACC) method, the adjusted present value (APV) method, and the flow-to-equity (FTE) method; new interview with Zane Rowe, VMware; new appendix explaining the relation between DCF and residual income valuation methods
19 Valuation and Financial Modeling: A Case Study	Builds a financial model for a leveraged acquisition; new Using Excel box "Summarizing Model Outputs"
20 Financial Options	Introduces the concept of financial options, how they are used and exercised; demonstrates how corporate securities may be interpreted using options
21 Option Valuation	Develops the binomial, Black-Scholes, and risk-neutral pricing methods for option pricing
22 Real Options	Analyzes real options using decision tree and Black-Scholes methods, and considers the optimal staging of investment; expanded discussion of decision tree methodology with new examples
23 Raising Equity Capital	Overview of the stages of equity financing, from angel financing and venture capital to IPO to seasoned equity offerings; new expanded coverage of venture capital financing including common deal terms and protections as well as an illustration of typical funding patterns and success rates; new Common Mistake box on misinterpreting start-up valuations; new interview with Kevin Laws, AngelList

Chapter	Highlights and Changes
24 Debt Financing	Overview of debt financing, including a discussion of asset-backed securities and their role in the financial crisis; new box on Detroit's municipal bond default
25 Leasing	Introduces leasing as an alternative form of levered financing; update on new FASB rules for lease accounting; new interview with Mark S. Long, XOJet
26 Working Capital Management	Introduces the Cash Conversion Cycle and methods for managing working capital
27 Short-Term Financial Planning	Develops methods for forecasting and managing short-term cash needs; new box on the Ex-Im Bank controversy
28 Mergers and Acquisitions	Considers motives and methods for mergers and acquisitions, including leveraged buyouts; expanded discussion of valuation and premiums paid
29 Corporate Governance	Evaluates direct monitoring, compensation policies, and regulation as methods to manage agency conflicts within the firm; addresses impact of Dodd-Frank Act; new discussion of shareholder activism and its recent impact on corporate governance
30 Risk Management	Analyzes the methods and motives for the use of insurance, commodity futures, currency forwards and options, and interest rate swaps to hedge risk
31 International Corporate Finance	Analyzes the valuation of projects with foreign currency cash flows with integrated or segregated capital markets

A Complete Instructor and Student Support Package

MyFinanceLab

A critical component of the text, MyFinanceLab will give all students the practice and tutorial help they need to succeed. For more details, see pages xxi–xxii.

Instructor's Resource Center

This password-protected site, accessible at www.pearsonhighered.com/irc, hosts all of the instructor resources that follow. Instructors should click on the "IRC Help Center" link for easy-to-follow instructions on getting access or may contact their sales representative for further information.

Solutions Manual

- Prepared by Jonathan Berk and Peter DeMarzo.
- Provides detailed, accuracy-verified, class-tested solutions to every chapter Problem.
- See the Instructor's Resource Center for spreadsheet solutions to select chapter Problems and Data Cases.

Instructor's Manual

- Written by Janet Payne of Texas State University.
- Corresponding to each chapter, provides: chapter overview and outline correlated to the PowerPoint Lecture Notes; learning objectives; guide to fresh worked examples in the PowerPoint Lecture Notes; and listing of chapter problems with accompanying Excel spreadsheets.

Test Item File

- Revised by Janet Payne and William Chittenden of Texas State University.
- Provides a wide selection of multiple-choice, short answer, and essay questions qualified by difficulty level and skill type and correlated to chapter topics. Numerical-based Problems include step-by-step solutions.
- Available as Computerized Test Bank in TestGen.

PowerPoint Lecture Presentation

- Authored by William Chittenden of Texas State University.
- Offers outlines of each chapter with graphs, tables, key terms, and concepts from each chapter.
- Worked examples provide detailed, step-by-step solutions in the same format as the boxes from the text and correlated to parallel specific textbook examples.

Videos

- Profile well-known firms such as Boeing and Intel through interview and analysis.
- Focus on core topical areas such as capital budgeting and risk and return.
- Author Solution Videos that walk through the in-text examples using math, the financial calculator, and spreadsheets.
- Available in MyFinanceLab.

Acknowledgments

Looking back, it is hard to believe that this book is in its fourth edition. We are heartened by its success and impact on the profession through shaping future practitioners. As any textbook writer will tell you, achieving this level of success requires a substantial amount of help. First and foremost we thank Donna Battista, whose leadership, talent, and market savvy are imprinted on all aspects of the project and are central to its more than 10 years of success; Denise Clinton, a friend and a leader in fact not just in name, whose experience and knowledge were indispensable in the earliest stages; Rebecca Ferris-Caruso, for her unparalleled expertise in managing the complex writing, reviewing, and editing processes and patience in keeping us on track—it is impossible to imagine writing the first edition without her; Jami Minard, for spearheading marketing efforts; Kate Fernandes, for her energy and fresh perspective as our new editor; Miguel Leonarte, for his central role on MyFinanceLab; Gillian Hall for getting the book from draft pages into print; and Paul Corey for his insightful leadership and unwavering support of this fourth edition. We were blessed to be approached by the best publisher in the business and we are both truly thankful for the indispensable help provided by these and other professionals, including Kathryn Brightney, Dottie Dennis, Meredith Gertz, Nancy Freihofer, Melissa Honig, and Carol Melville.

Updating a textbook like ours requires a lot of painstaking work, and there are many who have provided insights and input along the way. We would especially like to call out Jared Stanfield for his important contributions and suggestions throughout. We're also appreciative of Marlene Bellamy's work conducting the lively interviews that provide a critically important perspective, and to the interviewees who graciously provided their time and insights.

Of course, this fourth edition text is built upon the shoulders of the first three, and we have many to thank for helping us make those early versions a reality. We remain forever grateful for Jennifer Koski's critical insights, belief in this project, and tireless effort, all of which were

Preface xxix

critical to the first edition. Many of the later, non-core chapters required specific detailed knowledge. Nigel Barradale, Reid Click, Jarrad Harford, and Marianne Plunkert ensured that this knowledge was effectively communicated. Joseph Vu and Vance P. Lesseig contributed their talents to the Concept Check questions and Data Cases, respectively.

Creating a truly error-free text is a challenge we could not have lived up to without our team of expert error checkers; we owe particular thanks to Sukarnen Suwanto, Siddharth Bellur, Robert James, Anand Goel, Ian Drummond Gow, Janet Payne, and Jared Stanfield. Thomas Gilbert and Miguel Palacios tirelessly worked examples and problems in the first edition, while providing numerous insights along the way.

A corporate finance textbook is the product of the talents and hard work of many talented colleagues. We are especially gratified with the work of those who updated the impressive array of supplements to accompany the book: Janet Payne and William Chittenden, for the Instructor's Manual, Test Item File, and PowerPoint; and Sukarnen Suwanto, for his accuracy review of the Solutions Manual.

As a colleague of both of us, Mark Rubinstein inspired us with his passion to get the history of finance right by correctly attributing the important ideas to the people who first enunciated them. We have used his book, *A History of the Theory of Investments: My Annotated Bibliography*, extensively in this text and we, as well as the profession as a whole, owe him a debt of gratitude for taking the time to write it all down.

We could not have written this text if we were not once ourselves students of finance. As any student knows, the key to success is having a great teacher. In our case we are lucky to have been taught and advised by the people who helped create modern finance: Ken Arrow, Darrell Duffie, Mordecai Kurz, Stephen Ross, and Richard Roll. It was from them that we learned the importance of the core principles of finance, including the Law of One Price, on which this book is based. The learning process does not end at graduation and like most people we have had especially influential colleagues and mentors from which we learned a great deal during our careers and we would like to recognize them explicitly here: Mike Fishman, Richard Green, Vasant Naik, Art Raviv, Mark Rubinstein, Joe Williams, and Jeff Zwiebel. The passing of Rick last year was a loss we will feel forever. We continue to learn from all of our colleagues and we are grateful to all of them. Finally, we would like to thank those with whom we have taught finance classes over the years: Anat Admati, Ming Huang, Dirk Jenter, Robert Korajczyk, Paul Pfleiderer, Sergio Rebelo, Richard Stanton, and Raman Uppal. Their ideas and teaching strategies have without a doubt influenced our own sense of pedagogy and found their way into this text.

Finally, and most importantly, we owe our biggest debt of gratitude to our spouses, Rebecca Schwartz and Kaui Chun DeMarzo. Little did we (or they) know how much this project would impact our lives, and without their continued love and support—and especially their patience and understanding—this text could not have been completed. We owe a special thanks to Kaui DeMarzo, for her inspiration and support at the start of this project, and for her willingness to be our in-house editor, contributor, advisor, and overall sounding-board throughout each stage of its development.

Jonathan Berk Peter DeMarzo

Contributors

We are truly thankful to have had so many manuscript reviewers, class testers, and focus group participants. We list all of these contributors below, but Gordon Bodnar, James Conover, Anand Goel, James Linck, Evgeny Lyandres, Marianne Plunkert, Mark Simonson, and Andy Terry went so far beyond the call of duty that we would like to single them out.